

CREDIT UNIONS CONTRIBUTED \$1.0 BILLION AND SUPPORTED 9,000 JOBS IN THE IDAHO ECONOMY IN 2023





A report for the GoWest Credit Union Association
Published December 2024

Key findings

Idaho credit unions in 2023





244 Branches

1.4 million

\$18.7 billion

outstanding loans

Serve **72%** of the state population

Members

Amount of

Ο

\$



Introduction

One-third of the American population has a credit union membership.¹ Credit unions provide critically needed financial services similar to banks, such as savings and checking accounts, consumer loans, and mortgages.² However, unlike banks, credit unions are not-for-profit organizations owned by their members. Earnings made by credit unions are returned to their members in the form of benefits such as reduced fees, higher savings rates, lower loan interest rates,³ and dividends. Consumer Financial Life Survey conducted by global management consulting firm McKinsey & Company in 2023 found that respondents who primarily relied on credit unions for financial services were more likely to perceive that they received extremely good value than customers of large or smaller banks.⁴

In addition to providing financial benefits, credit unions have a strong social impact.

For instance, nearly all credit unions provide free financial literacy classes to the community to help people make informed financial decisions,⁵ and they often provide personalized services by catering to their members' unique financial needs.⁶ Entrepreneurs can also benefit from credit unions as small business loans may come with lower interest rates, reducing the financial burden on business owners, and allowing them to grow their businesses.⁷

GoWest Credit Union Association commissioned Oxford Economics to perform this study, which quantifies the economic impacts of credit unions in Arizona, Colorado, Idaho, Oregon, Washington, and Wyoming in terms of GDP, employment, and wages.

This report focuses on the economic impact of credit unions in Idaho.

- 1 Statista, "Number of members of credit unions in the United States from 2013 to 2023," accessed September 2024.
- 2 MyCreditUnion, "Credit union products and services," accessed September 2024.
- 3 MyCreditUnion, "What Is a credit union," accessed September 2024.
- 4 McKinsey & Company, "Six imperatives for credit unions to secure their future," June 2024.
- 5 Lita Epstein, "Credit unions vs. banks: what's the difference?," Investopedia.com, April 2024.
- 6 Martha C. White, "Banks vs. credit unions: how to choose," Wall Street Journal, May 2024.
- 7 TDCEU, "How entrepreneurs can benefit from being a credit union member," August 2023.

Glossary and methodology

Economic impact modeling is a standard tool used to quantify the economic contribution of a company or an industry in a region. The total economic impacts of credit unions include:

- Direct impacts, which refer to activity conducted directly by credit unions in a region (credit union operations).
- Indirect impacts, which consist of activity supported as a result of the purchase of local goods and services by credit unions, purchases by those suppliers in turn, and so on.
- Induced impacts, which reflect activity supported by the spending of wage income by direct and indirect employees.
- Member benefits, which refer to the activity supported by the higher household income resulting from benefits such as facing lower borrowing rates, earning higher interest rates on savings, and experiencing lower fees overall as a result of being credit union members (as opposed to bank customers).

The model captures the inter-industry relationships, consumer spending, and ripple effects that result from the credit unions' economic activity in the region. The economic impact is measured in terms of:

- GDP, or more specifically, credit unions' gross value added (GVA) contribution to the state's GDP.
- **Employment**, meaning the number of people employed, measured on a headcount basis.
- Labor income, or total compensation (including benefits for these workers).

What is GDP?

Gross Domestic Product measures the value of all final goods and services produced in the economy in one year. Equivalently, GDP measures the value-added production of all businesses in the economy, tracing value through supply chains without double counting. GDP is the main indicator of a country's economic activity and is used to measure growth or contraction in the economy.

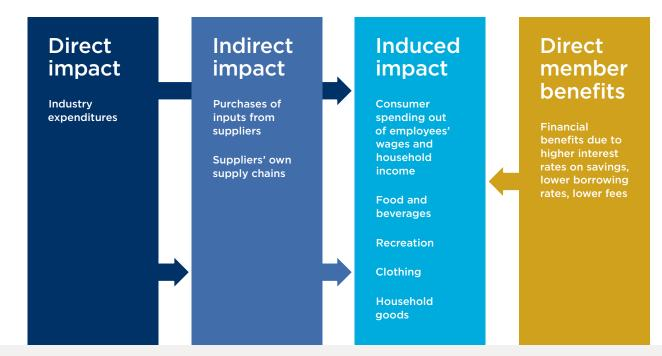


Fig. 1. Channels of economic impact

Economic impacts of credit unions on Idaho's economy



In 2023, credit unions **directly** contributed \$534 million in GDP to the state's economy, employed 4,300 employees across their Idaho branches, and paid \$363 million in wages to their employees.

Credit unions' **indirect** impact, or the contribution supported through the spending on goods and services needed to run their operations, amounted to a GDP contribution of \$142 million. Credit unions also supported 1,700 jobs along the supply chain (indirect employment) and \$92 million in compensation paid to employees in those jobs.

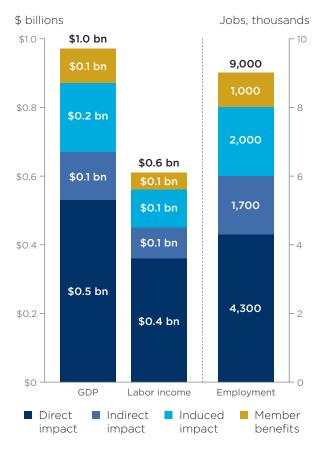
Credit unions' **induced** contribution, or the activity supported in the consumer economy, amounted to \$199 million worth of GDP. Credit unions stimulated another 2,000 jobs through wage spending (induced employment) and \$107 million in wages.

Idaho credit unions pay payroll, real estate, and property taxes. Due to their unique cooperative, not-for-profit structure, they are exempt from state and federal income tax. This helps them provide direct financial **benefits to their members**, such as higher interest rates on savings, lower borrowing rates, and lower fees overall. In 2023, in Idaho, the financial benefits of credit union membership amounted to **\$169 million**.

Credit union members spend a portion of these financial benefits within the state economy on housing, transportation, retailers, and other services. We refer to the economic activity supported by this spending as member benefits impact. We estimate that this spending added \$102 million to the state's GDP, 1,000 jobs, and \$54 million in wages in 2023.

In 2023, across the four channels of impact (direct, indirect, induced, and member benefits), credit unions contributed **\$1.0 billion** in GDP to Idaho's economy (Fig. 2), equivalent to approximately 1 in every \$120 of GDP in the state.

Fig. 2. Credit unions' impacts on GDP, jobs, and wages



Source: GoWest, Oxford Economics, IMPLAN Numbers may not sum to totals due to rounding. The total employment impact amounted to 9,000 jobs or about 1 in every 140 jobs in Idaho. These workers received an estimated **\$616 million** in compensation in 2023.

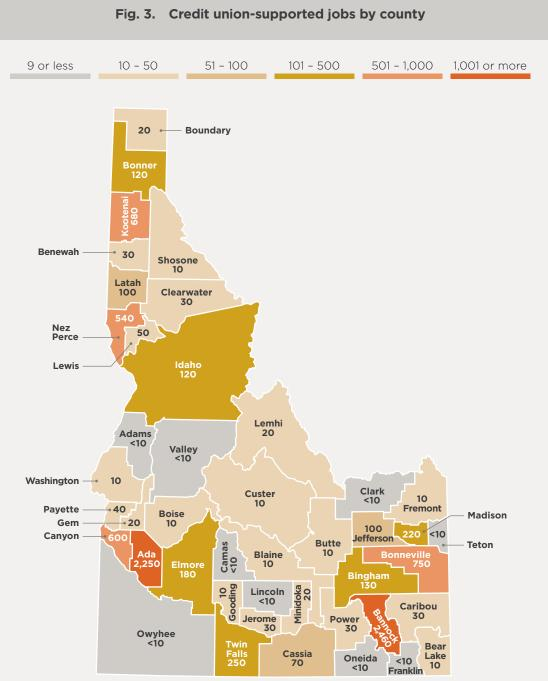
We estimate that credit unions had a jobs multiplier of 2.1. For every 10 workers employed by credit unions, their operations supported 11 additional jobs in other industries in the region.

Looking at the employment impact by county, Bannock County accounted for most of the jobs (27% of the total jobs), followed by Ada County with 25% and Bonneville County with 8%.



For every 10 workers employed by credit unions in Idaho, their operations supported 11 additional jobs in other industries in the region.





Credit union membership in Idaho

Some 39 credit unions have branches in Idaho, serving **1.4 million members** or about **72% of Idaho's population**. Looking at membership by county, Lewis County has the highest prevalence of credit union membership, with more than 95% of its population as credit union members, followed by Nez Perce County and Butte County, also with membership greater than 95% of their population.



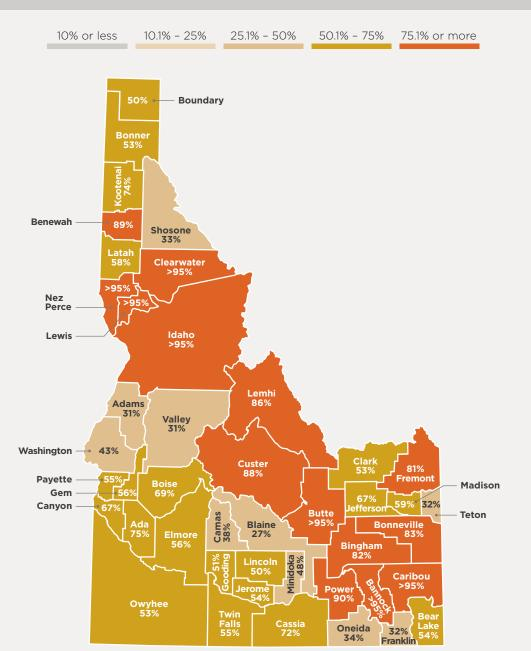


Fig. 4. Share of population that is credit union members⁸

8 Residents of Idaho who are members of credit unions that operate within the six states of this study.

About Oxford Economics

Oxford Economics is one of the world's foremost independent global advisory firms, providing reports, forecasts, and analytical tools on more than 200 countries, 100 industries, and 8,000 cities and regions. Our best-in-class global economic and industry models and analytical tools give us an unparalleled ability to forecast external market trends and assess their economic, social, and business impact. Oxford Economics was founded in 1981 as a commercial venture with Oxford University's business college to provide economic forecasting and modeling to UK companies and financial institutions expanding abroad.

Headquartered in Oxford, England, with regional centers in New York. London. Frankfurt. and Singapore, Oxford Economics has offices across the globe in Belfast, Boston, Cape Town, Chicago, Dubai, Dublin, Hong Kong, Los Angeles, Mexico City, Milan, Paris, Philadelphia, Stockholm, Sydney, Tokyo, and Toronto. We employ 700 staff, including more than 450 professional economists, industry experts, and business editors-one of the largest teams of macroeconomists and thought leadership specialists. Our global team is highly skilled in a full range of research techniques and thought leadership capabilities from econometric modeling. scenario framing, and economic impact analysis to market surveys, case studies, expert panels, and web analytics.

Oxford Economics is a key adviser to corporate, financial, and government decision-makers and thought leaders. Our worldwide client base now comprises over 2,500 international organizations, including leading multinational companies and financial institutions; key government bodies and trade associations; and top universities, consultancies, and think tanks.

December 2024

All data shown in tables and charts are Oxford Economics' own data, except where otherwise stated and cited in footnotes, and are copyright © Oxford Economics Ltd.

This report is confidential to GoWest Credit Union Association and may not be published or distributed without their prior written permission.

The modeling and results presented here are based on information provided by third parties, upon which Oxford Economics has relied in producing its report and forecasts in good faith. Any subsequent revision or update of those data will affect the assessments and projections shown.

To discuss the report further please contact:

Alice Gambarin agambarin@oxfordeconomics.com

Dan Martin danmartin@oxfordeconomics.com

Jennifer Wagner jwagner@gowest.org

Katy Wagnon kwagnon@gowest.org



oxfordeconomics.com



gowestassociation.org

Published December 2024